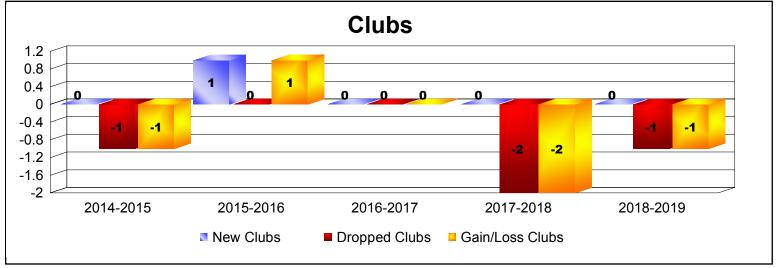
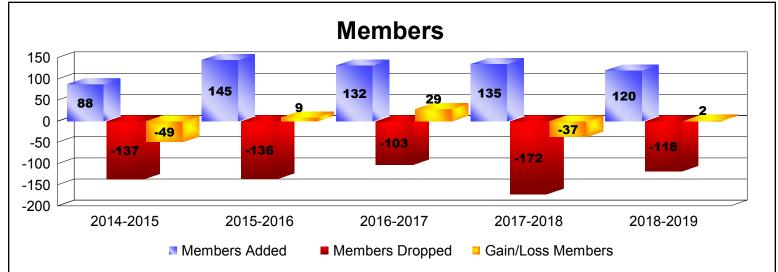
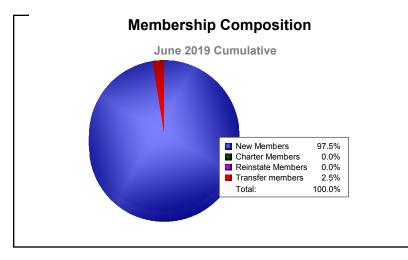
District 22 B

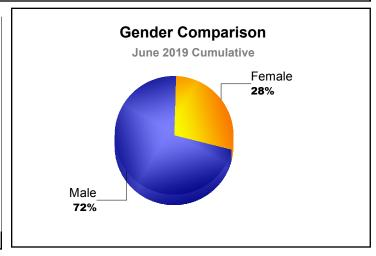
As of June 2019 Cumulative

Year	New Clubs	Dropped Clubs	Gain/ Loss Clubs	New Members	Charter Members	Reinstate Members	Transfer Members	Total Member Added	Total Members Dropped	Gain/ Loss Members
2014-2015	0	-1	-1	79	0	7	2	88	-137	-49
2015-2016	1	0	1	100	25	18	2	145	-136	9
2016-2017	0	0	0	120	1	7	4	132	-103	29
2017-2018	0	-2	-2	119	0	3	13	135	-172	-37
2018-2019	0	-1	-1	117	0	0	3	120	-118	2
Average	0	-1	-1	107	5	7	5	124	-133	-9









MBR0065 Page 1 of 1 10/3/2019 3:07:04PM